

Menlo Park, CA 94025-1164

308 Constitution Drive

Phone: 800-227-4856

www.circuitprotection.com

PolySwitch® PTC Devices

Overcurrent Protection Device

PRODUCT: AGRF800S

DOCUMENT: SCD 26386 PCN: RF0200

REV LETTER: B

REV DATE: MAY 8, 2007 PAGE NO.: 1 OF 2

Raychem Circuit Protection Products

Specification Status: Released

Electrical Rating
Voltage: 16V_{DC} MAX


Insulating Material:

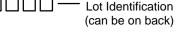
Cured, Flame Retardant Epoxy Polymer

Lead Material:

20 AWG Tin Plated Copper (0.8 mm [0.032] nom. diameter)

Part Marking:





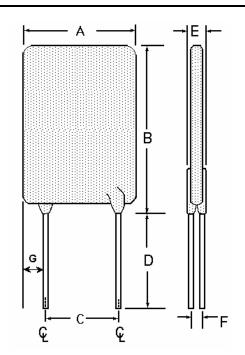


TABLE I. DIMENSIONS:

	Α		В		С		D		E		F	G	
	MIN	MAX	MIN	MAX	MIN	MAX	MIN	MAX	MIN	MAX	TYP	MIN	MAX
mm::		12.7	16.0	20.9	4.3	5.8	7.6			3.0	1.2		5.08
in*:		(0.50)	(0.630)	(0.820)	(0.17)	(0.23)	(0.30)			(0.12)	(0.05)		(0.200)

^{*}Rounded off approximation

TABLE II. PERFORMANCE RATINGS:

CURRENT RATINGS			TIME TO TRIP	INITIAL RESISTANCE		R _{1 MAX} 1 HR. POST TRIP RESISTANCE STANDARD TRIP	R _{A MAX}	TRIPPED- STATE POWER DISSIPATION	
	AMPS		SECONDS	OHMS		OHMS	OHMS	WATTS AT	
	AT 25°C		AT 25°C, 40 A	AT 25°C		AT 25°C	AT 25°C	25°C	
HOLD	HOLD	TRIP	MAX	MIN	MAX			TYP	
AT	AT								
R _{1 MAX}	$R_{A\;MAX}$								
8.0	7.6	15.0	5.5	0.0049	0.0113	0.0175	0.0181	3.2	

Reference Documents: PS400, PS300 (reference for R_{1 MAX})

Precedence: This specification takes precedence over documents referenced herein.

Effectivity: Reference documents shall be the issue in effect on the date of invitation for bid.

CAUTION: Operation beyond the rated voltage or current may result in rupture, electrical arcing or flame.

Materials Information

ROHS Compliant ELV Compliant

Pb-Free

Directive 2002/95/EC Compliant Directive 2000/53/EC Compliant



© 2005, 2007 Tyco Electronics Corporation. All rights reserved.



Menlo Park, CA 94025-1164

308 Constitution Drive

Phone: 800-227-4856

www.circuitprotection.com

PolySwitch® PTC Devices

Overcurrent Protection Device

PRODUCT: AGRF800S

DOCUMENT: SCD 26386 PCN: RF0200 REV LETTER: B

REV DATE: MAY 8, 2007 PAGE NO.: 2 OF 2

Raychem Circuit Protection Products

TABLE III. AUTOMOTIVE SPECIFIC STRESS TESTS AND TEST CONDITIONS:

ELECTRICAL STRESS TESTS	TEST CONDITIONS (see note 2)				
ESD Voltage Withstand (see note 1)	25kV				
Short Circuit Fault Current Durability	25 cycles, 16V, 200A				
Fault Current Durability	350 cycles, 16V/100A				
End-of-life Mode Verification	1750 cycles, 16V/100A				
Jump Start Endurance (see note 1)	3 cycles, 26V, 1 minute duration				
Load Dump Endurance (see note 1)	10 cycles, 86.5V				

Note 1: The PolySwitch devices are tested in series with a load resistance and the voltages specified in the test conditions are shared between the PolySwitch device and the load resistance as specified in PS400.

Note 2: Please refer to Appendix A of PS400 for the detailed test procedures